Commodities Trading

06

Trading places

Perspectives on selected international trading locations

28

Evolving trends

A look at the main trends affecting commodity trading

52

Trade flows

An analysis of the evolution of commodities trade flows





Clarity on

Commodities Trading

03	iransforming with agility
04	Highlights
	CHAPTER I
06	Trading places
08	Switzerland: a powerful trading hub on a solid foundation
12	Houston, Texas: an energy powerhouse
16	London: setting the standard
20	Dubai, United Arab Emirates: a trading legacy
24	Singapore: a premier commodity hub

EDITORIAL

	CHAPTER II
28	Evolving trends
30	Survival of the fittest: navigating through
	turbulent markets
34	Agile transformation: how business and IT
	transformation is changing
38	A new policy for an age of transparency
42	Geared for change: regulations trends
	impacting the commodity trading sector
46	Taxing times
50	Market trends
	CHAPTER III
52	Trade flows
54	Iron ore
56	Copper
58	Soybean
60	Crude oil
64	PINBOARD
65	CONTACTS & IMPRINT

1



EDITORIAL



Richard Sharman Head of Commodities Trading

Transforming with agility

Commodity trading companies today operate in a highly competitive and dynamic environment where change is one of the few constant factors. Complexity of doing business is being increased by changes in regulation, business models and trade flows.

With a world population expected to grow almost 40% by 2050, the middle class rising in emerging countries and the continuation of industrialization, there is a structural increase in the demand for commodities. While trading companies have an essential role to play to link this demand to new sources of supply, this will require investments in infrastructure and global coverage. At the same time, trading companies need to maintain agility as external factors are creating unforeseen changes in trade flows, currencies and commodity prices.

Companies that will succeed will have flexible cost structures, clear entry and exit strategies and most importantly should be prepared to expect the unexpected.

With this publication, KPMG wants to illustrate the growing importance of the commodity trading sector to the global economy. By focusing on the main trends affecting commodity trading and the perspectives of our specialists on the developments visible in various trading hubs, we want this to be the next piece in your transformation journey.

Richard J. Sharman

Richard Sharman

HIGH-LIGHTS

TRADE FLOWS



In response to infrastructure investments and urbanization in natural resource-poor economies (especially China), international trade of commodities has increased significantly over the last ten years. As Chinese economic growth has begun to slow down, excess supply is putting pressure on commodity prices, and is realigning the supply flows of key commodities such as iron ore, copper, and coal. Commodity producers, traders, and consumers alike are all reconfiguring their strategies to deal with this new reality.

TRADING TRANSFORMATION CONTINUES



Commodity trading companies are operating on a larger part of supply chains with the aim to improve their operating leverage.

REGULATIONS



The flood of regulations aimed at the financial sector is also impacting the commodities sector, both directly and indirectly. Given the diversity of regulations and the pace of change, companies will need to assess the impact themselves and come up with an adequate response.

FINANCIAL INSTITUTIONS EXITING PHYSICAL COMMODITY TRADING



Regulatory changes, increased capital requirements and reduced trading opportunities have forced many financial institutions to leave commodity trading. These exiting financial institutions provide opportunities for trading companies to fill the gap.

STAKEHOLDERS' COMMUNICATION



As a consequence of utilizing new sources of capital and opening up to external investors, commodity trading companies will have to embrace a more transparent and open dialogue with stakeholders.

AGILE IT OPERATIONS



To reduce complexity and costs, there is a trend towards IT integration. At the same time, IT needs to be more flexible and adaptive to changes, a strategy the trading industry is familiar with.

TAX



Increasingly, countries face international competition trying to entice businesses based on attractive tax rates. The current wave of international tax reform is creating uncertainty over the tax position of existing business structures.

GOVERNMENTS FACILITATE STRONG TRADING CLUSTERS



The decision where to establish a business is not only driven by competitive tax rates. Companies also consider infrastructure, legal systems, regulations and the quality of the workforce. Successful trading clusters show that governments strategically create favorable conditions for trading companies.

LONG-TERM TRENDS




Resource restriction, climate change and behavioral changes will drive technological developments focused on energy efficiency, recycling, localized energy generation and food production.

TRADING PLACES

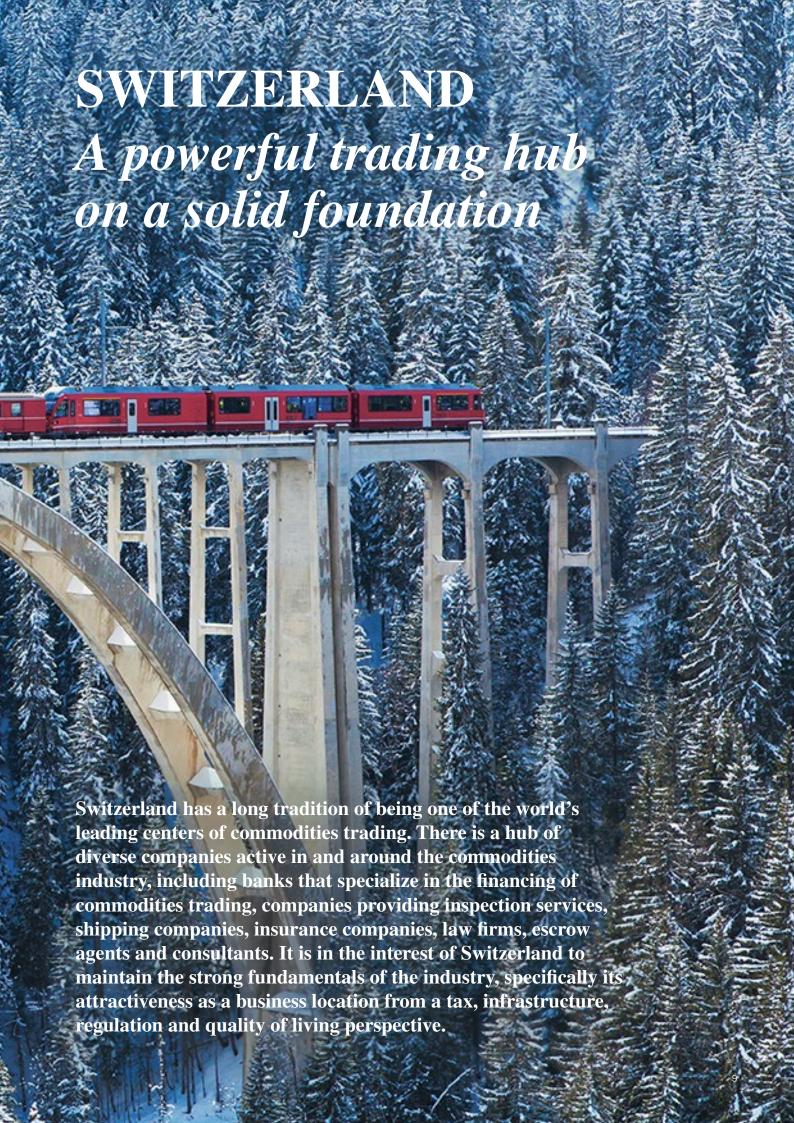
Perspectives on selected international trading locations



Change is one of the few constants. This is the common message from our specialists when they observe developments in various trading hubs. Commodities traders are under pressure to continuously revisit their role in the supply chain and reassess the value they add to markets. In fact, this need is not limited only to companies. It applies equally to the countries in which the traders operate. Countries compete to attract businesses and employment. They do this primarily by offering attractive tax rates, robust legal systems and good infrastructure, as well as on the basis of labor costs and standards of living. These qualities can vary in attractiveness as trade flows, currencies and commodity prices change – sometimes instantly – having potentially significant implications for where a business deems to be an appropriate base.













Reijer Barendregt, KPMG in Geneva

he building blocks
The reasons for
Switzerland's major role
in global commodities
trading include a stable
and predictable political, economic,
and legal environment, a competitive
corporate taxation regime and a business-friendly regulatory climate. In

addition to other factors that contribute to Switzerland's appeal as a business location, such as the availability of well-trained personnel and a generally high standard of living, the country's sophisticated and stable financial system makes it particularly attractive as a commodities trading center. Commodity traders must be able to rely upon the availability of specialized financial service providers that offer highly sophisticated financing and arbitrage products tailored to the specific needs of the commodity industry. A Masters in International Trading, Commodity Finance and Shipping program ensures that new workers come into the market every year who

are well trained and specialized. Switzerland's strategic location in Europe, ideally situated between American and Asian time zones, makes it possible to trade with Asia, the Middle East, and the continental US on the same day. The country's modern infrastructure, good transportation system and flexible employment laws are further arguments that favor Switzerland as a center for commodities trading.

As a business location for commodities trading, Switzerland faces international competition from places such as Singapore, Dubai, China, the United States and the United Kingdom.

However, with its attractive effective statutory corporate income tax rates, binding advance tax rulings, an extensive network of tax treaties (with close to 90 nations), investment protection agreements (over 100), a VAT rate of 8% and a competitive personal income tax system, Switzerland still remains very attractive.

Being adaptive to change

Recent referendums (specifically the Stop Mass Immigration Initiative, the referendum on limiting the highest salary in a company to twelve times the lowest salary and the referendum on executive pay) and the decision of the Swiss National Bank (SNB) to stop its currency intervention may somewhat undermine the idea of a stable and predictable political, economic, and legal environment. However, these events should be seen as a response to the instability that surrounds Switzerland, which inevitably affects the open economy of Switzerland. Another interpretation of this could be that it is precisely these responses (and ongoing dialogues) that demonstrate the strength and the flexibility of the Swiss economy.

Switzerland's reputation has recently been a bit more tarnished as concerns have been raised about the lack of transparency of Swiss-based banks, which have been under fire for several years for allegedly helping clients evade taxes. Concerns regarding transparency and the damaging effect to the country's reputation have also affected the commodity trading industry. This has resulted in a background report on the commodities industry to the attention of the Swiss Federal Council. The Swiss Federal Council expects all

companies to conduct themselves responsibly and with integrity, to comply with human rights, environmental and social responsibility standards but is reluctant to produce industry-specific regulation. The recommendations highlight the need for improved transparency concerning derivative trading, money laundering, tax evasion, physical commodity trading, finan-

cial flows from resource extracting companies to governments and product flows. Commodity trading companies, fully aware of the stakes, have engaged proactively in the voluntary improvement of their governance. To ensure a level playing field, Switzerland will engage itself to have the regulations it will implement align with regulations implemented by other major financial centers.

The fundamentals matter

There is currently no evidence of companies moving away from Switzerland in droves. Much will also depend on the framework of the Corporate Tax

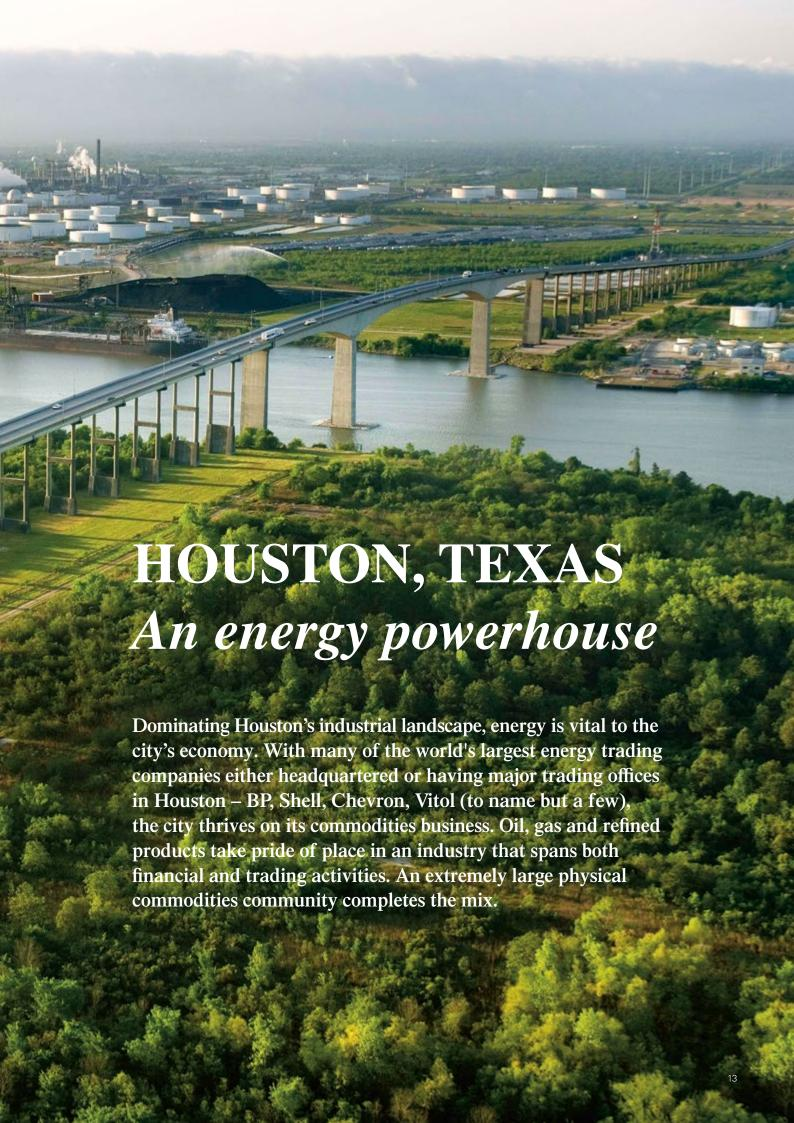
Reform III and the ongoing dialogue with the EU on corporate taxation.

Based on the current draft of the legislation, it appears that Switzerland will be able to maintain a competitive tax regime.

Switzerland recognizes the importance of the commodity trading industry for its economy and will protect its interests through effective regulations that will strengthen the industry to create a level playing field.

Concerns around transparency, referendums and the strength of the Swiss franc should not affect Switzerland's competitiveness. Ultimately, Switzerland is competitive because of its underlying strengths, such as a highly specialized workforce, an excellent banking system, competitive taxes and a high standard of living. In the end, these fundamentals matter.









Brian O'Neal, KPMG in Houston

he commodities business achieved critical mass in Houston many years ago. In addition to those directly involved in the energy business, an entire service industry has sprung up – from engineers to financial accountants to business

executives. There has also been considerable investment in related industries such as chemicals, technology, and advanced manufacturing.

Deregulation and shale: reinvigorating the city's fortunes

Having gone through difficult times in the 1980s because of its dependency on the energy industry, Houston's economy diversified over the next two decades. Even so, Houston is once again well served by the energy sector. Much of this success can be attributed to the postderegulation merchant energy boom of the early 2000s and the subsequent emergence of shale production methods, both of which have added to the city's fortunes. Indeed, George Mitchell, the "father of fracking," was a major contributor to Houston area business, residential development, and arts communities. Energy trading in deregulated markets remains strong in Houston, and there remains considerable interest in shale plays, even at low prices, primarily due to ongoing infrastructure investments and the effect that increased supply has on downstream industries such as chemical manufacturing liquefied natural gas (LNG) exportation.

A future burning bright

Prospects for the city's energy industry are aided by the fact Texas has made great strides to be a business-friendly state, particularly in terms of taxation and regulation. Corporate law and taxes are conducive, with relatively low corporation tax and the lack of a personal income tax drawing businesses and talented professionals to the state. A certain degree of forward thinking has also played its part. The late 1990s saw a heavy investment in communications and infrastructure by Houston's government. And of course its sheer proximity to natural resources should not be underestimated. Such factors mean the future remains bright.

Some challenges persist

Energy in Houston faces common challenges, though few are uniquely attributable to the city itself. In speaking to executives across energy trading companies, a common concern is the ability (and cost) to keep pace with regulatory change. As the industry moves towards greater transparency, many businesses are investing heavily in compliance with an evolving regulatory landscape.

Environmental regulations are also a key concern for the industry's executives. In addition to well-publicized opposition to hydraulic fracturing, a number of ongoing updates to environmental regulations are addressed and planned for by Houston's top energy companies on an annual basis. The falling price of oil is also a major

cause for concern at energy trading companies as well as associated industries that rely on oil and refined products (e.g. oil field services, drilling companies, engineering firms, etc.). Depressed oil prices cause capital needs to come to the fore. As a result, organizations along the value chain are looking to become more flexible. Many energy traders in particular are looking closely at their business models.

If trading is squeezed by low market liquidity, and capital situations restrict proprietary trading, we may see a number of companies shift their focus towards asset ownership, optimization, and tax-advantaged corporate restructuring.

Even taking these challenges into account, continued investment in capital projects and human resources can be expected. Especially as the overall US infrastructure for oil refining, commodity transportation, and power generation and transmission is expected to lag behind future needs. A lion's share of future investment is likely to focus on Houston, given the concentration of major energy players here and the vast existing pool of skilled resources.

So what does the future hold for the corporate landscape?

The combination of low oil prices and highly leveraged midtier producers means consolidation can be expected to gather pace from late 2015. Once existing hedges expire, sustained oil production at USD 40 per barrel could cause considerable financial difficulties and drive multiple companies to seek relief in asset sales and divesti-

tures. Larger players are already closely observing such small businesses, considering possible asset purchases and entity acquisitions in the near future. As far as the bigger picture is concerned, there is a clear shift in global energy dynamics as a result of the US's mass exploitation of shale deposits. With moderate pricing expected to endure for some time, impacts will be felt across multiple industries and global populations. Houston's history with the industry, ability to carry through market lows and highs, and concentration of talent mean it will continue to exert significant influence on this changing market environment.

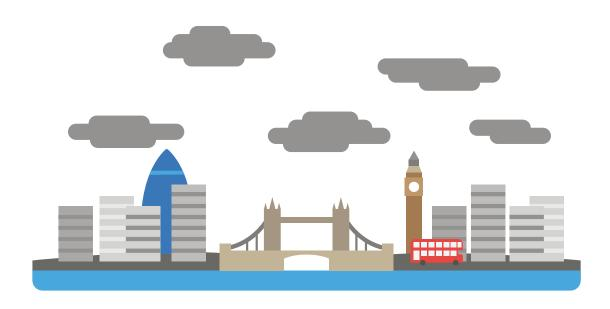
Houston remains extremely attractive as a commodities hub. Continued development is expected across crude oil, gas and refined products. The industry will continue to evolve – as it has for decades – and is working hard to enhance its risk management and capital management approaches. All in all, the city remains an extremely exciting place to do business – with a future full of enthusiasm and, well ... energy.



LONDON Setting the standard

From the City coffee houses that gave rise to some of the world's first stock exchanges in the 17th century to the Brent Crude benchmark that emerged in the 1970s, London has played an important role in the evolution of commodity trading. London continues to set the standard today through global benchmarks for metals and oil as well as by having the largest natural gas market in Europe.









James Maycock, KPMG in London

As a world finance
As a world financial center, it is the place that market participants come to structure, fund and hedge their trades. London sets itself apart as a hub for trading commodities from other trading centers in Switzerland and Singapore thanks to a high density of the industry's key institutions, events and people. The city is home to major commodity brokerages that actively

match buyers and sellers in the OTC market. It has exchanges and trading houses specializing in industrial metals, agricultural commodities and energy futures. Events such as International Petroleum Week and London Metal Exchange Week bring industry players together every year.

The city's cosmopolitan character and cultural offerings attract skilled personnel from all over the world who fill a diversity of roles within commodity trading. A London address still holds prestige value for company owners. In addition, investors and traders from other countries are drawn by the ease of doing business in the UK: barriers to entry are low, assets are safeguarded by the rule of law and the political system is stable.

Weighing the EU relationship and new regulation

Market observers are monitoring several variables in the current political environment. The UK is gearing up for a closely contested election in May 2015. Amid the broader political uncertainty in the short term, a key issue in the upcoming election is the UK's relationship with Europe – especially with a potential yes/no referendum in 2017 – as well as the impact of EU regulation and the emergence of a more joined-up approach from regulators across borders more generally.

A raft of regulatory measures followed the 2007-2008 financial crisis in response to calls for more transparency and oversight. One effect of such regulation, including MiFID II (the EU Directive on Markets in Financial Instruments), REMIT (the EU Regulation on Energy Market Integrity and Transparency), EMIR (European Market Infrastructure Regulation on OTC derivatives) as well as various

directives regarding capital requirements, is that many banks have abandoned otherwise profitable commodity trading lines due to the uncertainty sur-

rounding the additional costs they may impose. Although the liquidity gap left by the banks has not yet been filled, this seems to be a short-term issue. The larger question on the minds of all market players is the ultimate financial burden of the coming regulatory and tax schemes.

Finding opportunity in current market dynamics

Whilst foreign currency risk looks set to become a longer-term trend globally, with central banks continuing to experiment with interest rates and quantitative easing, commodity traders in London are accustomed to managing foreign currency exposure since they have always done their business in dollars.

Volatility has returned to the commodity markets in the form of weak prices and shifts in global energy sources.

Traders accordingly have new opportunities to match supply and demand throughout the energy supply chain, using shipping and storage.


Market watchers see more potential for vertical integration within the industry. In the North Sea in particular, where assets are mature, new players including fund managers are also taking the opportunity to diversify their portfolios as more established oil companies move to new frontier territories.

Given the increasingly global nature of energy markets as well as financial markets, London appears well positioned to profit from its location at the confluence of capital flows, talent migration and broader trends in business.





To understand Dubai and its strategic focus on commodities trading, look at aspects of its past to see how central this business is to Dubai's success. Dubai began as a village centered on fishing and pearl trading and grew on the back of this trading legacy. However, as Sami Al Qamzi, Director General, Department of Economic Development (DED), says: "While retail trade has always played an important role in Dubai's growth, it has undergone a major transformation and modernization in the last ten years. Trade has and continues to be one of the key pillars in the overall structure of our local economy and a main driver for its growth with the rising curve in trade volumes as an indicator of the success of its developmental strategies."





Luke Ellyard, KPMG in the Lower Gulf

ommodities trading as a strategic government initiative At the heart of this

growing trade is Dubai's commodities industry. In 2002, as a central strategic government initiative, the Dubai Multi Commodities Centre (DMCC) was established with a mandate to provide the physical, market and financial infrastructure required to set up and operate a thriving commodities market-place. This was seen as vital for Dubai to be a global gateway for the commodities trade. Today, DMCC is the largest free zone in the United Arab

Emirates with over 9,000 registered companies under license. Ahmed Bin Sulayem, Executive Chairman of DMCC, is quoted on their website as saying: "Trading will always be a key component of Dubai's vision of becoming a dynamic and diverse econo-

my, and the gateway to the emerging markets of the Middle East. As an international commodities hub, DMCC plays an important role in the evolution and economic growth of Dubai."

has become an attractive place to do business, with Western markets shifting trade and financial flows from the West to the East. This also has to do with the massively increased regulatory burden of conducting commodity and derivatives businesses in Western markets.

Businesses are also aware that they can go more directly from production in the west (Africa and South America) or north (Russia) to consumption in Asia.

A location central to global commodities flows

In addition to this strategic focus on trade, Dubai's success is in part due to its central location. It is midway between East Asia and western Europe, as well as Central Asia in the north and Africa in the south. At a time when the the European and the American economies are growing only sluggishly, Asia

Dubai, with its first-world infrastructure and ideal geographic location, is ideally placed to play its part in these flows.

Now established as a global player in gold, diamond and tea trading
In particular for gold flows, Dubai has been able to capitalize on both its

proximity to the key consumer markets of India and China and its value as a trade hub and channel from the international market to its ultimate destinations. It is currently the world's leading physical gold market with over 40% of the world's gold passing through the emirate, with some giving Dubai the nickname City of Gold. This is also true for flows in other commodities, such as diamonds. DMCC has grown exponentially in terms of diamond trading in recent years. Diamonds are following the West-to-East. The Dubai Diamond Exchange now has over 600 precious stones and diamond companies and is one of the top three diamond trading centers in the world. Tea is reversing the West-to-East pattern, shifting further west. The UAE is the world's largest reexporter of tea with a 60% share of the market. Again DMCC plays a key role in global tea trading and logistics. Both diamonds and tea are now established because of what Dubai can offer to this global commodities flow.

Other factors contributing to the success

Dubai has two main commodities exchanges: the Dubai Gold and Commodities Exchange (DGCX), located in the DMCC, and the Dubai Mercantile Exchange (DME). The DME is located in the Dubai International Financial Center (DIFC), a financial free zone designed to promote financial services within the UAE, which is regulated by the Dubai Financial Services Authority. It is the main energy-focused commodities exchange east of the Suez and home to the world's third largest crude benchmark, the Oman Crude Oil Futures Contract (DME Oman) which is established as the crude oil benchmark for the region and historically established markets for Middle Eastern crude oil exports to Asia.

However, whilst the DMCC as a free zone acts as a focal point for commodities trading, there are many other factors contributing to the success, including world-class air and port free-zone facilities. Other attractive factors, such as Dubai's strong security and good customs, combined with the rest of the infrastructure, make Dubai a place where cash and physically settled ETD and OTC commodities contracts are viable options for global as well as local businesses. The available skill set is constantly improving, meaning that companies establishing themselves in Dubai can find (or easily import) the skilled labor they require. Telecoms and associated trading technologies are also constantly improving. Where once they may have been viewed as a deterrent to set up shop in the region, this is no longer the case.

Positively countering the geopolitical and regulatory challenges faced

Given Dubai's location, it is impossible to ignore the rise of religious extremism in the Middle East and Africa. The region has its fair share of political tension. However, Dubai is part of the UAE, which has a reputation for being a low-crime and politically stable country, considered a safe haven for people and money flows from the rest of the region.

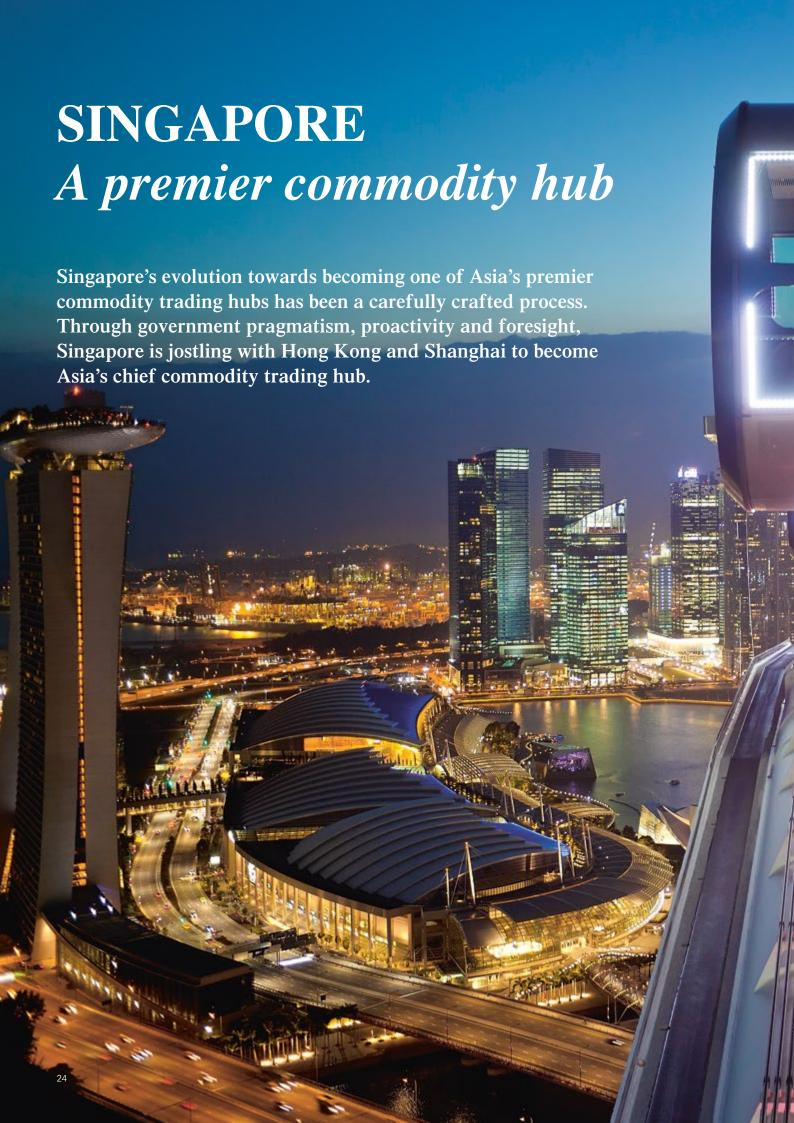
Another aspect that cannot be ignored is the fall of the oil price. However, since the formation of the UAE in 1971, Dubai has transformed itself from an oil-and gas-dependent state to a broadly diversified economy based on international trade, banking, tourism, real estate and manufacturing. Oil has played a progressively diminishing role in the emirate's economic profile. In 1985, the oil sector contributed just under half of Dubai's GDP. By 1993 that figure had fallen to 24%, and now it is under 5%. Perversely for its location, Dubai has the potential to gain from the rise in trade flows expected from the falling costs of transport fuel.

From a regulatory perspective the challenge is the economic fallout from 2008, which is now affecting how the derivatives business is conducted in and between economic areas. Central


counter parties (CCPs) are considered a key element of the infrastructure in the financial system of any economy, integral in managing risk within the financial system, and European Market Infrastructure Regulation (EMIR) is focusing on the financial security of CCPs, the integrity and capability of CCP management, capital and structure. Broadly, EMIR requirements for capital and structure are becoming benchmarks within the industry and the **Emirates Securities and Commodities** Authority, the federal regulator, is likely to adopt these standards in new regulation. This would be beneficial for Dubai because it will give global institutions increased confidence in the regulatory environment, reduce risk within well-capitalized CCPs, and therefore give institutions added comfort in engaging with local CCPs. These positive regulatory steps, providing a regulatory environment in many ways equivalent to Europe, simply enhance Dubai as a location in which global entities are happy to conduct commodities business.

So what does the future hold for Dubai?

One of the six key themes in the recently published city's vision for 2021 is that it will aim to be a "Pivotal Hub in the Global Economy." Dubai has also been awarded the World Expo for 2020 which will be held under the theme "Connecting Minds, Creating the Future" and is projected to attract 25 million visitors, 70% from overseas. Both of these projects are central to Dubai's growth over the coming vears and reinforce the view that Dubai will continue to focus on developing its role as a trading center in the world of commodities flows. It is hard to imagine where the Dubai commodity industry will be in ten years, but assuming flows and capital continue to move to the East, regulation, systems and infrastructure reach operational maturity, and the market continues to develop at the pace of the last ten years, it will be an exciting place to be!









Hak Bin Pek, KPMG in Singapore

ocated along the crossroads of busy sea-lanes and
supported by a natural
deep-water harbor,
Singapore has long facilitated Asia's rising appetite for commodities. Indeed, Singapore sits strategically between the traditional supply

markets of the West and energy-demand centers of the East.

It has emerged as the world's third largest transshipment port, largest bunker market and boasts a reputation for maritime and logistical proficiency. Its deep-water berths can accommodate Suezmax, Panamax oil tankers and very large crude carriers (VLCC), supplementing the development of a large, well-integrated and sophisticated downstream supply chain.

Supported by world-class infrastructure, it is perhaps little surprise that Singapore handles approximately 15% of the world's physical crude oil

trading. In agriculture, it sees about 20% of global trade and ranks second – behind Switzerland – for metals and minerals. It is, nonetheless, the government's cultivation of an attractive business environment that has catalyzed the "little red dot" into a global commodity and financial powerhouse.

Business haven

A key competitive advantage Singapore has over Southeast Asian rivals is that it is both a trading and banking hub, with both growing hand in hand.

The city-state's physical and paper market has flourished because the

commodity market has long had access to a trade finance platform, supported by transparency and a robust attitude to the rule of law.

The implementation of innovative fiscal incentives has drawn a stream of international trading companies to set up shop in Singapore.

The "Global Traders programme" (GTP), established in 2001, offers a corporate tax rate of 10% to traders. Companies can qualify for a 5% rate if they commit to hiring local Singaporeans and make significant use of Singapore's banking and financial services, among other criteria. In a relatively short time, the GTP has contributed substantially to the country's economy and has been a critical factor in its ascendance as not just a regional, but also as a global commodity hub.

Unfolding market trends

The global commodity industry is continuously evolving, involving a vast number of players across a broad supply chain. In the last few years, a mix of financial players have left and entered the sector.

In the face of capital requirements, stress-testing measures and generally poor performance, a number of large investment banks have sold their physical assets and exited physical trading plays. By contrast, as the oil and gas industry braces itself against weak prices, and cash flow constraints mount, M&A opportunities have emerged in Asia. The region is witnessing a raft of private equity and hedge fund players seeking entrance into the market. A number of these are

positioning themselves in Singapore, providing innovative sources of investment and, in some cases, are likely to opportunistically acquire distressed assets.

Against a backdrop of low and volatile crude oil prices, physical traders are pursuing contango trading strategies by storing oil in anticipation that crude prices will rise in the future.

Singapore's storage capacity, combined with vast storage developments

in Pengerang,
Malaysia and
Batam,
Indonesia, has
resulted in the
Malacca Straits
becoming the
world's largest
oil trading hub,
surpassing the
Amsterdam,
Rotterdam and
Antwerp
(ARA) region.
These develop-

ments have resulted in prices moving beyond a Free-on-Board (FOB) Singapore basis, towards a broader FOB "Straits" basis. The extra storage will enhance trading flexibility and boost liquidity for the oil commodity industry in Singapore.

Long-term developments

Asia, particularly after the Fukushima accident in 2011, is anticipated to be the core LNG demand market, with demand expected to rise threefold over the next 20 years.

In light of relatively high natural gas prices vis-à-vis the US and Europe, calls for the creation of a transparent and liquid LNG regional spot market have intensified. Singapore, which opened its first LNG Terminal in 2013 and has plans to build a second, has well-established ambitions to position itself as the region's chief LNG trading hub, leveraging its mature commodity trading infrastructure. Indeed, as of 2015, Singapore LNG

Corporation (SLNG) offers Storage & Reload Services (S&R).


In conjunction with support for a more transparent and liquid LNG market comes support for the same in the electricity markets. Currently, the Energy Market Authority is providing incentives to electricity producers to facilitate a futures market, with the intention to provide a mechanism for hedging risk, as well as providing a platform for potential new entrants.


As demonstrated in several other international markets, the end goal of more transparency and liquidity is greater competition, which itself exerts downward pressure on prices – a boon for consumers.

Whilst Singapore provides an excellent platform for a regional commodities trading center, it also faces certain constraints and limitations such as the constraint of land, lack of indigenous resources, high labor costs and shortage of talents in some disciplines.

The successful companies tend to be the ones who are able to capitalize on Singapore's advantageous position but also from the greater ASEAN market and resources as a whole. Those who leverage on innovative technologies and effective supply chain management across the region will be able to benefit most from the ASEAN region.

The good news is that Singapore is sitting in the middle of such a high-growth region; companies that make the right planning and strategic approach will often be rewarded.





EVOLVING TRENDS

Governments and regulators have a lot on their plates. Particularly as they seek to manage financial stability and avoid future economic crises. The way in which financial markets function – and the fast pace at which they change – adds to the difficulties. A wealth of new regulations have been proposed in the aftermath of the 2007 – 2008 financial crisis. Too many of these regulatory responses reflect the old state of affairs and the countries' attempts to manage national interest in light of historical trends.

If a level playing field is to be achieved, a more coordinated global approach is needed to the regulation and taxation of international businesses. Some key developments such as Dodd-Frank and EMIR are aligned to a certain extent. For taxation, the BEPS action plan is providing international direction through the OECD. Furthermore, a series of private initiatives are being undertaken to develop standards that have truly global reach. The Extractive Industries Transparency Initiative (EITI) is one such example, aiming to enhance the transparency of commodity trade flows on a global basis. Businesses must develop their own strategies to respond to these changes. To draw a parallel with digital disruption, organizations are increasingly moving away from traditional detailed strategy and planning approaches, towards a more flexible approach. This is necessary due to the sheer speed with which change occurs - meaning that organizations have months to respond, rather than years.

Commodity trading companies tend to be very agile, with a track record of being able to respond quickly to change. Many are investing in physical assets, infrastructure and logistics to support their trading operations. In doing so, they are removing supply bottlenecks and extending their control over the supply chain in the quest for more sustainable, higher profit margins. The risk is that their extended reach will come at the expense of agility. With this in mind, successful companies may well be the ones that manage to achieve flexible cost structures, clear exit strategies and are well prepared to expect the unexpected.

SURVIVAL OF THE FITTEST NAVIGATING THROUGH TURBULENT MARKETS

2014 saw steep falls for certain key commodities (such as crude oil and soybeans), while extending the decline in others (iron ore, coal, copper, wheat, etc.). Traders have also been working in a lower-volatility context, making directional plays such as cash-and-carry oil trades scarcer. Against this backdrop, trading firms have looked to strengthen core platforms, increase supply chain efficiency (to increase trade margins), and selectively invest in assets that enhance their position in the supply chain or provide access to long-term price upside (such as in upstream mining or energy assets). Resource companies have been affected by the lower-price environment, with smaller players becoming vulnerable due to the reduced profitability on weaker balance sheets. With 2015 opening with prices still low, major players are now looking at where and how to play in the new context.



Continued weaker pricing in iron ore, aluminum, coal, and the recent slump in crude oil pricing have been driven by a combination of large volumes of supply coming online as well as weaker demand from China, whose economy has driven the major shifts in commodity flows over the past decade. The weaker pricing is now driving industry consolidation and shutdown of production facilities. Rio Tinto expects 85 mtpa of iron ore supply to come off the market in 2015, principally from higher-cost Chinese mines, but also from troubled smaller Australian mines (such as Fortescue). Similar situations can be observed in the copper (e.g.

Altona), coal and aluminum markets, where production costs and logistics costs are key pivots to viability. In oil, increased volumes on the market (in the face of the Saudi production push) have led to US new oil rig count decreasing in early 2015.

We expect the current situation to trigger a significant wave of consolidation in mining as well as oil and gas. The weak pricing over 2014 is expected to persist in the near future and will put continued pressure on midsized resource firms with relatively high production costs. As such, companies with available cash reserves (e.g. sovereign wealth funds, top mining companies, Chinese resource companies) or structured financing (e.g. physical traders) are likely to take advantage of

the opportunity the lower asset prices are presenting to acquire or joint venture with struggling smaller miners or upstream oil production companies and add them to their core operations.

The opportunities in upstream operations are traditionally not a core focus of commodity traders who prefer to own assets tied to logistics, which enhance their end-to-end trading margin, and avoid flat price risk exposure. However, traders with a positive long term view of the prospects for global economic recovery are now looking for ways to play an expected rebound in commodity prices over the medium term, and if upstream assets can be used effectively to construct a solid yet hedged position, they will move on appropriate assets.

CHAPTER II EVOLVING TRENDS

PRODUCERS

- UPSTREAM OIL (EXPLORATION AND
- COAL MINES
- UPSTREAM GAS
- SOFT COMMODITY

UPSTREAM TRADING

- INTEGRATED TRADERS
- LARGE INDEPENDENT
- INTEGRATED
- MIDSIZE AND SMALL NICHE TRADERS

PROCESSORS

- INTEGRATED REFINERS
- INDEPENDENT
- GAS FRACTIONATION
- COAL WASHING
- METAL SMELTERS
- MILLING/GRINDING FOR

DOWNSTREAM

- INTEGRATED TRADERS
- LARGE INDEPENDENT
- INTEGRATED
- MIDSIZE AND SMALL NICHE TRADERS

CONSUMERS

- DOWNSTREAM OIL FIRMS

PHYSICAL TRADING COMPANIES USE LOGISTIC AND PRICING CAPABILITIES TO SOURCE, STORE AND SHIP COMMODITIES



SOURCING AND

As opportunities appear on the market,

hedge funds are participating in invest-

ments, thereby limiting trading house

exposure. Current examples are Cargill

along with Permira recently seeking to

invest in value-added animal feed busi-

Vitol in oil storage or Mubadala partner-

ing with Impala (Trafigura) in port opera-

tions. Although announced transactions

are more in processing and logistics, a

new players such as private equity

funds, sovereign wealth funds, and

OWNED AND LEASED STORAGE CAPACITY

KEY CUSTOMER CONTRACTS

OFFTAKE AGREEMENTS

TANKER/CARGO CHARTERING

> Temasek now controls 80% of Olam, the listed agriculture-focused trader. Where trading houses are creating JVs to enter upstream assets, they structure transactions with offtake agreements,

which provide them with proprietary access to product flow, allowing them to create more complex trading structures with a greater degree of optionality.

A further effect of the low prices has been to trigger an increase in prefinancing by traders, whereby they will lock in a significant volume of offtake at fixed pricing. This allows them to establish a floor for access to product, secure supply and provide much-needed cash to the production or mining firm to finance working capital, and continue with exploration or other capex programs. The increase in prefinancing is also a consequence of the retreat by banks from structured trade finance, and trading

houses have flexed their balance sheets to step into the void – to the point that some have considered acquiring banks.

RESOURCE-HEAVY TRADERS FOCUSING ON CORE OPERA-TIONS, BANK REGULATION **DRIVING EXITS**

Given the past year's poor results and nouncements of reductions in costs and decreased budgets for capital outlays have flooded the mining market. Conjecture has run rampant with the more extreme example of Rio Tinto's announcement that it had been informally approached by Glencore to gauge interest in a possible merger. A tie-up would indeed release huge synergies and cost reductions, especially relating to both companies' coal

stream assets have also been brokered. In addition PE firms have invested equity in trading houses, such as KKR in MCS Capital and Oaktree in Hetco, signaling the increasing trend of commodity traders looking for new sources of long-term capital to increase their business reach. In a more extreme version of this trend, the Singapore wealth fund assets in Australia. Given recent stock prices, however, such a merger would be difficult in the short term – the markets will be watching and speculating heavily from April 2015 when discussions can begin again. Furthermore, we expect continued divestment of noncore assets as resource companies respond to low commodity prices, depressed share prices and the resulting demands of investors.

The market is also seeing the increased divestment of physical commodity trading arms by banks as financial institutions are exposed to increasing scrutiny by regulators. Even prior to the US Senate's release of its findings on Wall Street banks' involvement with physical commodity trading, Mercuria acquired a position of J.P. Morgan's physical commodities business. Morgan Stanley is relaunching the sale process of its oil trading and storage business (following the attempted sale to Rosneft), which signals major banks' exit as key players in the physical commodity trading market. Banks will retain instead their role in certain areas of financing and thereby reduce costly

ENHANCING THE VALUE CHAIN

Commodity trading companies have continued to seek opportunities to strengthen their value chains through acquisitions. We expect to see deals sparked by traders' desire to own storage facilities, as most expect commodity prices to rise from their current levels in the foreseeable future (reflected, for example, in crude oil's contango forward price curve). Most oil storage is still captive (i.e. owned by oil majors), and given the capital efficiency initiatives in place in those companies, we can expect more storage to be released to market, particularly in regions where demand has softened, such as Europe's ARA terminals area.

Given the flat trading conditions of the last two years (with very low volatilities), traders have sought to increase their share of all commodity trades, increasing the volume of physical and paper products traded to maintain their absolute margins. Increasing control of the logistics chain is providing improved operating leverage to take advantage of this increase in scale in trading operations.

Along this vein, another area of strategic investment is gaining control of ports with expected growth of commodity flows. These are being seen as key to developing long-term delivery most commodity classes, including softs. Trafigura has demonstrated this by joining forces with Mubadala Development for a controlling stake in Brazil's iron ore-focused Porto Sudeste terminal. Glencore has similarly acquired a 50% stake in the Barcarena port in northern Brazil from ADM to increase their presence in soybean trade. Soft commodity traders will continue to expand their presence in port infrastructure such as terminals, jetties developing markets.

Refining facilities have attracted less attention as excess supply has, on the whole, created unfavorable conditions for owners of these assets. This has been evident in the sugar market, where Brazilian sugar refineries have been difficult to sell. In addition, oil refineries, particularly in Europe, have seen margins squeezed, as lower demand, low pricing and higher relative costs reduce their appeal especially in the face of a revitalized US refining sector, which has become a net exporter once more. Traders have struggled with many refined product categories and are rethinking their positions across these desks for 2015. Going forward, this could result in increased mothballing of unprofitable refineries or much lower valuations for any transactions.

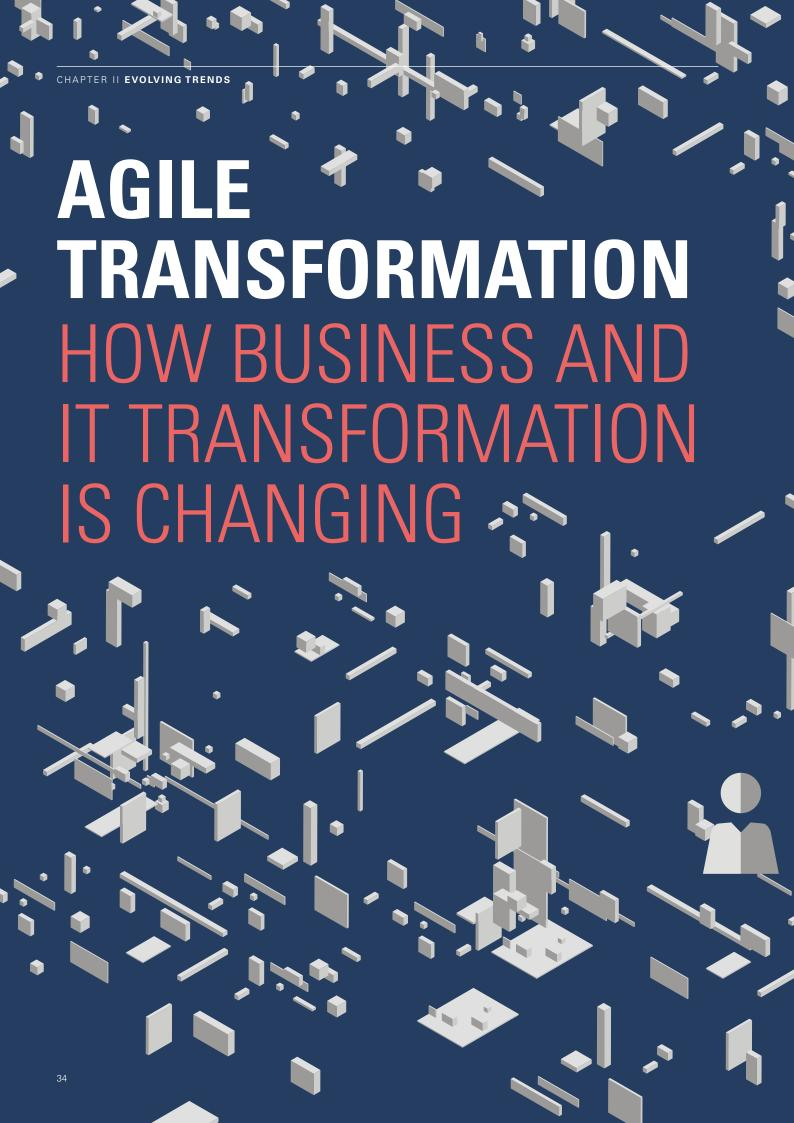
CONCLUSION

In summary, commodity prices are still heavily reliant on the dynamics of the Chinese economy, but structural changes in key industries, such as the US oil and gas or Australian iron ore sectors, have also triggered significant shifts in product flow, whose impact is influencing the markets. Where anticipated, these shifts are allowing major traders to benefit from strong sourcing and marketing positions. Where traders are following the market, we are seeing traders performing strategic reviews of their noncore assets, with the larger, more diversified traders mothballing assets and/or focusing on cost reduction while waiting for commodity prices to increase. The smaller, less diversified resource players will be forced to consider selling their noncore (or high-cost) assets at relatively low prices. Look for private equity and other financial investors to enter the M&A market searching for bargains in the hope of commodity prices rising in the future. Traders will continue to pick up logistical assets in order to extend their scale advantages in key product platforms. Resulting from these trends is an expected reshuffling of assets in favor of the larger, more financially sound traders and new market entrants looking for bargains.





Bryan DeBlanc, KPMG in Zurich, and James Carter, KPMG in Geneva





	TODAY	TOMORROW
IT PROJECTS	SOME, BIG	MANY, SMALL
TIME TO LIVE	2 - 3 YEARS	2 - 3 MONTHS
SOLUTIONS	BIG APPLICATIONS	SMALL APPLICATIONS
GOVERNANCE	CENTRALIZED (ONE SIZE FITS ALL)	DECENTRALIZES (ONE PLATFORM FITS ALL)
PRINCIPLE	BUY BEFORE BUILD	FLEXIBILITY BEFORE EFFICIENCY

Many organizations in the commodity trading industry are challenged with a complex and heterogeneous IT architecture and with a number of large "big-bang," high-cost and low-value IT projects. To reduce costs, application landscapes are harmonized, reducing redundant systems and moving towards central solutions. The scope of IT projects is reduced but budget overruns remain.

Experience shows organizations can move to a more flexible and beneficial way of transforming their business through three key processes.

STRATEGY AND PLANNING – DON'T MAKE PLANS, EXPERIMENT ON IDEAS

Organizations are increasingly moving away from the traditional approach of detailed strategy and planning followed by one large transformation, towards a more flexible approach.

In this approach, the strategy clearly states the direction and focuses on the benefits to be achieved ("why"). This sets the scene for an ideation process, which identifies and prioritizes "what" exactly should be done. The best ideas are moved towards pilot stage, tested and, if the benefits are not there, discarded. This does not mean that the strategy is less important. It aims to instead reduce the effort and time of planning every detail before moving to the real transformation. As a result, steering can effectively be done on a quarterly rather than a yearly basis.

PORTFOLIO MANAGEMENT – ALLOW 25% OF YOUR PROJECTS TO FAIL

Some of the ideas planned in an agile organization will not make it to the final stage and will be canceled after piloting. Given the amount of project overruns and large projects that fail after years of implementation today, this is actually

good news. This way you are able to identify the real winners and move efforts in the right direction. It requires an environment, though, that effectively evaluates ideas and treats "failed" projects as a necessary step in an overall learning process.

ENTERPRISE ARCHITECTURE (EA) – BUILD SMALL TEAMS, ALIGNMENT WILL FOLLOW

Alignment of business and IT is one of the evergreens of the past with many challenges and many efforts to address them. Enterprise Architecture (EA) is one of the disciplines aiming to close this gap. Many organizations have put a lot of sweat and tears into establishing EA in their organization and only a few have realized real benefits. Looking at the technology side of EA, it is now time to really make IT as a service happen and realize many of the hypes we have seen in the past (service-oriented architecture).

ENTERPRISE WIDE PLANNING ARCHITECTS PER LAYER: BUSINESS INFORMATION APPLICATION TECHNOLOGY TECHNOLOGY TOMORROW PILOT-SPECIFIC TEAM COVERING ALL LAYERS: BUSINESS INFORMATION TECHNOLOGY

Facing the business side of EA, the alignment of business and IT will be driven through establishing smaller teams. Those teams will make the plans (i.e. architect the enterprise) in close collaboration and there will naturally be a much smaller gap between them. This will increase competencies of EA in the business where it belonged all along.

LEAD THE CHANGE – FOUR KEY STEPS WE ENCOURAGE YOU TO TAKE

Successful organizations have managed to drive the conversation of agile transformation, engage the business stakeholders and communicate the change within the IT organization. Of the many different approaches, four key steps prevail:

Step 1 – the team: build an A-Team that understands the agile transformation

and covers (at least) the business strategy, business front office, digital technologies and software development.

Step 2 – the bigger picture: put the team in a room, align the objectives and direction and give them time to ideate.

Step 3 – the reality check: validate the ideas and assess the current capabilities of your IT to fulfill pilot candidates.

Step 4 – the pilot: push towards pilots (minimal viable products), using a greenfield approach, and test the results.

It is in the genes of commodity trading companies to deal with constant change, as markets are volatile and changes in trade flows, currencies and commodity prices can incur instantly. As changes are happening so quickly companies need to react fast.


Commodity trading companies are very agile and have proven that they

can respond quickly. Strategies that move away from the traditional approach of detailed strategy and planning towards a more flexible approach are common in the commodity trading industry. From this perspective an IT strategy that is similarly agile would clearly make sense.

With increasing experience of small teams doing pilots and stronger involvement of the business, the shift from "big bang" IT projects to small and successful solutions might just become a reality.



Markus Steinbrecher,



ANEW POLICY FOR AN AGE OF TRANSPARENCY

On 18 November 2014, Trafigura announced its new policy to support the Extractive Industries Transparency Initiative (EITI), the global standard for improving transparency of revenues from natural resources, and to disclose its payments for oil to governments that are members of the EITI. Through these decisions Trafigura took an important step towards improved transparency in the global commodity trade.

THE EITI STANDARD

years of consultations and negotiations. The Standard for reforms of natural resource management. The EITI Report that contains, among other things, information about the legal and fiscal provisions relevant to (SOEs), production, license allocations and registers. The Standard contains recommendations on contracts sales by SOEs. The EITI Board may refine the set of reporting guidelines applicable to both trading

The commodities trading industry plays an important role in feeding the global market with oil, gas, minerals and metals necessary for economic development. This much is widely appreciated. What is often less obvious is the key role these trading companies play in providing revenues to governments of resource-rich countries. Acting often as an intermediary between exporters and importers of crude oil, for example, an oil trading company transfers not only oil from one country to another, but also significant amounts of capital from the oil consumer to the oil producer.

Until recently, the proceeds from the sale of these resources went unnoticed and were not publicly recorded in most countries. Such secrecy breeds abuse, corruption, mismanagement, resentment and sometimes conflict. This is why a commitment to disclose payments to governments will be an important act of industry leadership by the trading sector. This is also the reason why the EITI is calling on trading companies to step up and join the global effort towards more transparent commodities trading. In this way, they will contribute in deepening stakeholders' understanding of the cost of secrecy, and in furthering the debate towards more responsible disclosure. Bringing transparency to the interaction between trading companies and resource-rich governments is a necessary step if we are to ensure that citizens benefit from the resources that belong to them. A common set of comprehensive and practical reporting guidelines will ensure a level playing field for the trading industry and a response to the increasing global demands for reporting, transparency and, ultimately, accountability.

RESULTS OF TRANSPARENCY

While the EITI has been successful in bringing transparency to the extractive sector, one of the key challenges ahead is to ensure that the wealth of data generated by the EITI is understood, analyzed and used to encourage change and improvements in the extractive sector. Some early examples of how the EITI is being used to initiate reforms include:

- In Chad, the government has established revenue recording and monitoring systems after EITI reports identified inadequate record keeping systems.
- In Ghana, closer scrutiny of royalties transferred by the central government to the local level has led the government to develop guidelines for the utilization of local revenue and to open separate bank accounts that facilitate revenue tracking.
- In Myanmar, the EITI has become a platform for conversations on needs for reforming state-owned enterprises and how to manage the revenues from oil and gas sustainably.
- In Mongolia, the EITI has helped harmonize and enforce auditing practices across government agencies contributing to strengthening public financial management.
- In Nigeria, the government is developing a new calculation model for royalty payments from oil after the EITI identified a US\$ 2 billion underassessment.

MANDATORY DISCLOSURE

There have been extensive debates in recent years about mandatory disclosure requirements for oil, gas and mining companies in the US and Europe.

This refers to legislation, particularly

section 1504 in the Dodd-Frank Act in the US and the EU Transparency Directive requiring that extractive companies with publicly listed shares and instruments report payments to governments, by project. The EITI considers there to be complementarity between these reporting requirements and the EITI. Having company data in stock exchanges in the US and Europe is welcome but needs to be complemented by the EITI bringing transparency to government data and engaging stakeholders in the producing countries themselves.

The EITI is increasingly becoming a forum where companies, civil society and governments meet to reach compromises that further a common agenda of transparency and accountability in the management of natural resources. With the increasing global focus on transparency in the trading of oil, gas and minerals, it is time for commodities trading companies to join this debate.



Jonas Moberg, Head of Secretariat, Extractive Industries Transparency Initiative (EITI).

GEARED FOR CHANGE REGULATIONS TRENDS IMPACTING THE COMMODITY TRADING SECTOR

ON 19 NOVEMBER 2014, THE UNITED STATES SENATE'S PERMANENT SUB-COMMITTEE ON INVESTIGATIONS (PSI) PUBLISHED A NEARLY 400-PAGE-LONG REPORT ON WALL STREET BANKS AND THEIR INVOLVEMENT IN PHYSICAL COMMODITIES TRADING AND STORAGE ACTIVITIES. HOW DO SUCH REPORTS AFFECT REGULATORS?

While one can disagree about the facts and results as they are presented in this report, what cannot be denied is the fact that such reports and public hearings increase the pressure on regulators to come up with new regulations addressing risk management, behavior and conduct, mixing banking and commerce as well as safeguards in general. Some constituents could argue that existing and future regulations are mainly geared towards financial institutions. However, such a view would probably be shortsighted and ignore the commodities sector's dependencies on financial institutions to provide trade finance services along the value chain from preexport financing to

warehouse financing. Potential regulations could have a direct or indirect impact on the commodities sector. However, there is still some leeway if such challenges are addressed prospectively, leveraging existing frameworks. The commodity trading sector is well aware of the status of current discussions on regulation and transparency. However, the pace at which some of these changes occur has accelerated and should not be underestimated. It has to be assumed that regulators have learnt their lesson from the recent financial crisis and are under pressure to respond. How could regulations have direct or indirect repercussions on commodity trading companies?

COMMODITY TRADING COMPANIES DIRECTLY OR INDIRECTLY AFFECTED BY KEY REGULATIONS

REGULATIONS DRIVEN BY SEVERAL INSTITUTIONS

Central banks

Basel Committee

ECB

FED

BoE

Financial regulatory authorities

SEC

FCA

FINMA

BaFin

Policy makers

European Union United States

REGULATORY CHANGES

Deleveraging of banks' balance sheets

- Maximum leverage ratios
- Minimum target capital requirements
- Minimum liquidity ratios
- Credit valuation adjustments

Regulation of OTC derivatives

- Central clearing and reporting
- Capital and margin requirements
- Reporting to central trade repository
- Daily market-to-market/collateral
- Trading on organized trading venues
- Position limits
- Regulatory oversight/interventions

Regulation of European power and gas markets

 Prohibits market abuse in the wholesale market

Limits to banks' trading activities

- Ban of proprietary trading (financial, physical)
- Potential limits to banks ownership/ control of physical trading assets (e.g. storage)

IMPACT ON COMMODITY TRADING COMPANIES

Reduced access to financing

- Less availability of letters of credits
- Difficulty to raise syndicated and structured loans
- Increasing costs across all trade finance products

Complexity and cost intensity of trading activities are increasing

- Systems and processes given new reporting requirements
- Working capital requirements (clearing fees, margin, collateral)
- Increasing compliance requirements (monitoring, investigations, compliance framework, AML, sanctions)

Changes due to banks' exit/spin-off commodity trading

- Less market making, reduced hedging tools
- Banks to spin off commodity trading units and sell physical assets

CAPITAL AND LIQUIDITY REQUIREMENTS FOR FINANCIAL INSTITUTIONS (BASEL III AND IV)

Regulators are forcing banks to deleverage their balance sheets by increasing capital and liquidity requirements, which will impact the availability of financing. Even in countries where banks are currently able to use risk-based models to calculate capital requirements, developments in Basel IV suggest that the favorable impact on capital requirements from using risk-based models is likely to be limited going forward. Another trend that can be observed is the increased focus on leverage ratios rather than capital as leverage ratios are less vulnerable to underlying risk models and, as such, are supposed to provide a better comparison among financial institutions across different jurisdictions.

REGULATIONS COVERING OTC DERIVATIVES AND CONFLICT MINERALS (DODD-FRANK AND EMIR)

In the US, Dodd-Frank, and in particular Title VII, has increased regulations covering OTC derivatives with the ultimate aim to enhance transparency by introducing organized trading facilities, central clearing, central margin and central reporting, to name only a few cornerstones of the regulation. In the European Union, EMIR (the European Market Infrastructure Regulation) is the EU equivalent to Title VII in Dodd-Frank. While the objectives are more or less the same, there are differences in complexity and cost to comply with such regulations. Besides this, the Dodd-Frank Act goes further by including several "miscellaneous" provisions,

including a provision dealing with minerals exported from the Democratic Republic of the Congo and neighboring countries.

MARKET CONDUCT, TRANSPARENCY AND CONSUMER PROTECTION (MIFID II AND REMIT)

REMIT, the Regulation on Energy Market Integrity and Transparency, an EU regulation influencing electricity and gas products, aims to reduce insider trading and market manipulation. Another EU regulation, MiFID II (Markets in Financial Instruments Directive 2), is mainly geared towards financial institutions providing investment services by for instance reducing exemptions, increasing the scope of products covered and tightening reporting requirements. MiFID II compliments other regulations such as REMIT and EMIR in the EU and could therefore have both direct and indirect impact on commodity traders. Switzerland has responded to these acts (EMIR and Dodd-Frank OTC Derivative regulations) by developing its own Swiss Financial Market Infrastructure Act (FinfraG).


WHAT NEXT?

The pace of new and potential regulation has increased, regardless of whether such new regulation impacts the commodity trading sector directly or indirectly. The pressure on regulators is higher than ever. Major stakeholders such as financial institutions are directly impacted by a wave of regulations. Specifically banks will have to consider the counterparties/clients they do business with, not only from a


balance sheet, market, credit and operational risk perspective but increasingly also from a reputational, conduct, legal and compliance risks perspective, which are harder to capture given their qualitative nature. A "wait and see" strategy may not be the right approach. Instead, it is a good idea to prospectively enhance and implement governance and control frameworks to address reputational, conduct, legal and compliance risks beside market, credit and operational risks early on. Annual testing should be considered in order to ensure operating effectiveness and to reassess the design of such governance and control frameworks. It is further recommended to actively manage transparency requirements by implementing self-regulatory measures that can be based on existing initiatives but should be further developed and geared towards the commodity trading sector. The ultimate aim of such counteraction is to not increase the pressure on governments and regulators to introduce more stringent laws and regulations beyond what is currently on the horizon.



Ralph Dicht, KPMG in Zurich




TAXIIG TIMES



The tax framework has been playing a role when it comes to business location. In view of the recent developments at the level of the OECD (in particular on Base Erosion and Profit Shifting, short BEPS) it is worthwhile to take a look at what may be of particular concern for the commodity trading industry in the area of taxation.

The G20-OECD project on BEPS is an ambitious action plan encompassing 15 areas that are perceived to have the greatest potential for abuse by international companies. The goals of the plan are to identify concrete strategies for addressing tax base erosion

and taxpayer profit shifting. The OECD aims to provide governments with coordinated domestic and international instruments to prevent international companies from paying too little or no taxes.



ALIGNING VALUE CREATION WITH LOCATION OF PROFITS

The BEPS action plan seeks to address scenarios where multinational groups can unfairly reallocate profits between different tax jurisdictions. In particular, BEPS targets situations where risks and the resulting rewards are not aligned with value-creating substance – by which the OECD means significant people functions. It also requires a review of overall value chain profitability in determining entity-based profitability. Of particular focus going forward will be aligning the value creation process – and specifically the location of key employees – with the location of profits.

Rewards that previously would have flowed contractually to risk-bearing locations (i.e. for providing access to at-risk capital) may flow to key people functions post-BEPS. The same is true for rewards flowing to assets. The OECD's near-final guidance on transfer pricing for intangible assets downplays the value attributed to legal ownership of intangible property (e.g. trademarks, patents) and ensures value is attributed to the individuals managing particular assets.

This change is significant. For commodity trading companies, much of the substance that creates value lies in its people – its traders and the staff who set overall trading strategies, negotiate long-term supply or customer contracts, manage risk, and determine asset investments.

Looking ahead, traditional commodity trading structures may no longer be appropriate. For example, a centralized trading model – with a single central trading entity that provides trading support and financial capital and earns the majority of group profits, and a network of trading service providers in key locations earning relatively low returns – may no longer be straightforward under BEPS, especially where there are deemed to be key decision makers in the trading operations.

As many commodity traders rely on derivative and physical traders who often operate on a global basis across such locations as Switzerland, London, New York, Houston and Singapore, it is critical to review significant people functions against the creation of value across the entire group value chain.









In summary, the current wave of international tax reform is creating uncertainty over the tax position of existing business structures. The G20-OECD action plan on BEPS will create significant uncertainty in tax outcomes, which could lead to more tax disputes and threaten the effectiveness of existing commodity trading operating models. As we move into the new post-BEPS world, tax executives of commodity trading companies should among others assess existing structures and consider whether they could defend them against substance-based challenges, monitor the impact of international ax changes on commodity trading operations in both OECD and non-OECD jurisdictions and consider advance pricing arrangements to reduce transfer pricing risk.

As long as the commodity trading company's business substance is real and well-documented, its related-party pricing practices are sound and comprehensive tax compliance processes are followed, the centralized trading operation mode would likely remain effective in a post-BEPS world.

To read more on this topic, please consul our recent global report: Commodity trading companies – Meeting the challenge of tax and regulatory change

For many traders, comparison of the tax outcomes for existing business models in a pre- and a post-BEPS world may lead to very different results.

TAX TRANSPARENCY AND COUNTRY-BY-COUNTRY REPORTING

In light of perceptions that international companies are able to abuse the current system, in part due to the lack of information shared between tax authorities on a taxpayer's global presence and profitability, the OECD and domestic governments are expected to insist on country-by-country reporting in the near future in order to facilitate this sharing of information between tax authorities.

Under these proposals, international companies would have to disclose information such as revenue, profits, location of employees and assets, cash tax payable and flows of royalty, interest and other payments between jurisdictions. This will draw the focus to those jurisdictions that receive large payments and have transactions with high-risk (i.e. low-tax) jurisdictions.

Complying with these detailed reporting rules will be a substantial compliance burden. The rules will also likely lead to more questions and challenges from tax authorities as they seek to understand how the local share of the overall group reward was determined.



Stefan Kuhn,

SIGNIFICANT TRENDS AFFECTING COMMODITIES TRADING

CURRENT TRENDS

- Banks moving out of commodity trading
- Correlation between commodities reducing after high correlation during super cycle
- Diversification will increase optionality

LONG-TERM TRENDS

- Population and income growth key drivers behind growing demand
- Technological developments and behavioral changes will cause unpredictable shifts in markets
- Investments in infrastructure required to unlock new resources and markets

ENERGY



- National oil companies extend trading activities
- Refining margins in Europe structurally under pressure
- Pressure on prices due to new sources of supply
- Improved efficiency structurally lowers demand for transport fuels
- Increased access to resources due to technological developments
- Prices, technology and policies drive changes in fuel mix
- Economies become less energy-intensive relative to GDP
- Embedding of environmental costs in energy prices
- Carbon capture and storage (CCS) to offset carbon emissions
- Natural gas will gain market share
- Convergence of natural gas prices globally
- Shale gas production will expand in other regions outside the US
- Localized energy generation
- Policy changes cause unpredictability for renewables

CURRENT TRENDS

LONG-TERM TRENDS

METALS



- Slowing growth in China
- Urbanization continues
- New supply arriving due to past investments spurred by high prices
- Reduction in capex of investments
- Prices are approaching bottom of the cycle
- Increasing reliance on recycling for supply of metals
- Change in application of materials will cause shift in demand
- Top suppliers high market share

AGRICULTURAL COMMODITIES



- Real crop prices down from recent peaks but to stay on a higher plateau
- Production growing in developing countries
- Price incentives for investment in agriculture have increased
- Unpredictability due to weather conditions
- Investments in infrastructure needed
- Changing consumption patterns

- Technological developments will drive increase in supply
- Politics continue to plan an important role in agricultural production
- Climate change may affect production
- Africa increasingly seen as an opportunity for investment













Trade flows

China's rapid industrial expansion has driven an extraordinary increase in its demand for all metal ores over the past decade (from USD 7.2 billion in 2003 to USD 148.8 billion in 2013 according to International Trade Center statistics). In the race to meet this demand, mining companies have responded by ramping up their production capabilities around the globe.

At the same time, other BRIC and emerging economies enjoyed swift economic development, fueled in part by the growth in commodities demand. As they have done so, they have developed their own domestic need for commodity resources.

Demand for metals has abated as Chinese economic growth has begun to slow. Early 2015 has seen Brazil and Russia facing recession, leading to a fall in demand for many resources relating to construction and industry. Such resources include iron ore for steel, aluminum, and energy resources to drive production. The ongoing sluggishness of economic recovery elsewhere, especially in Europe, has failed to help pick up the shortfall. Of the major economies, only the US (which has a considerable resource base) has shown real improvement.

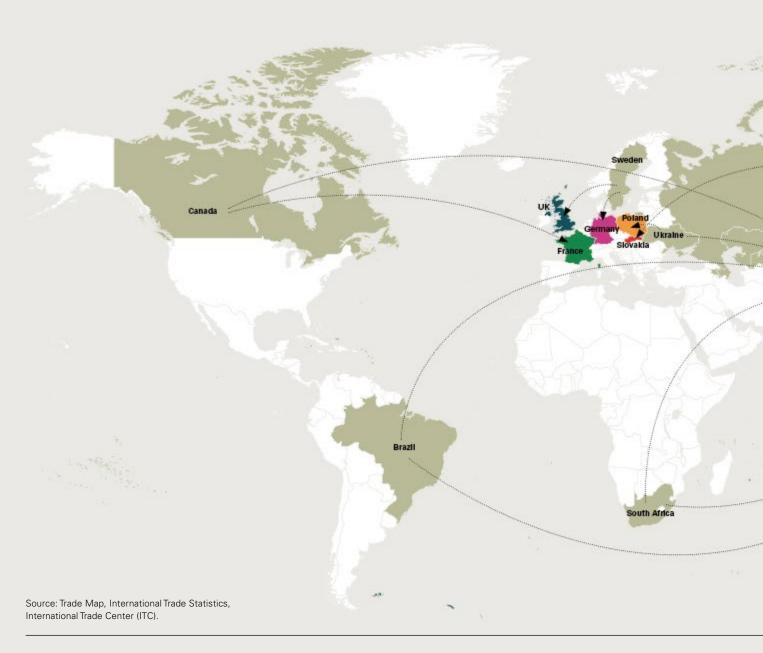
This situation has left many producers in a position of excess production, with oversupply of iron ore, copper, coal and aluminum, among many other commodities. As smaller miners and energy producers struggle in a low-price environment, a sizeable rebalancing is presently under-way, which is expected to lead to consolidation through a mix of mergers, shutdowns, and buyouts. This is combining with a drive by top mining groups such as Rio Tinto, BHP, Glencore and others to expand their market shares.

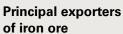
The impacts on commodity flows are still working through the system. Global commodity supply and logistics chains have undergone substantial realignment over the past decade to feed China's growth. While these chains will remain in place, they may cater more to those largest corporate players who can ensure their role as a key strategic supplier. The reversal of energy imports into the US over the past four to five years has meanwhile shifted flows of crude oil from countries such as Nigeria, which has had to find new markets (e.g. India). Elsewhere, the political situation in the Ukraine is affecting Russian gas exports to the benefit of Qatar, which has seen its LNG exports rise even further (a 5.4-fold increase in volume between 2003 and 2013).

In the soft commodities market, the main product impacted by these global trade trends is soybean, the export volume of which has almost doubled between 2004 and 2014. China now imports more than 60% of the world's soybeans. Sugar has been impacted by an overcapacity in the processing/refining stage, with many Brazilian refineries operating at a loss. Abundant sugarcane supply has been influenced by the increasing capability of farmers across the globe to develop large-scale sugar plantations. Developed economies, where sugar consumption is highest, have seen flattening import demand, with the UK dropping from first place in 2004 to seventh in 2013. China now ranks as the leading importer, increasing its intake by nearly four times between 2004 and 2013.

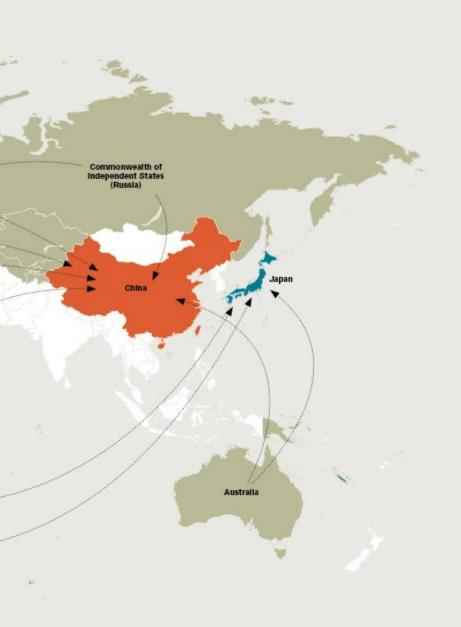
Iron ore trade in 2014

Major trade flows (in million tons exported)









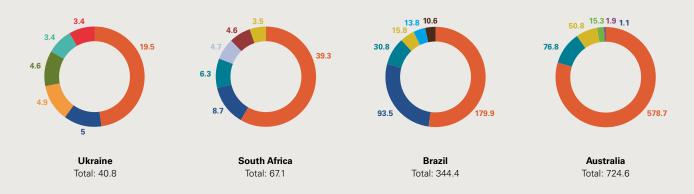
Australia grew nearly twice as fast as the global export market in USD terms (15.4 x versus 8.4 x), and faster in volume terms, increasing market share from 27% to 48% from 2004 to 2013, leveraging its strategic position relative to China and other Asian markets.

Brazil maintained its second position, but saw production volumes flatten from 2011.

China increased its share of volume of global iron ore imports from 31% to over 65% from 2004 to 2014 (208 million tons to 933 million tons).

Key iron ore export destinations





Copper trade flows evolution in the past ten years

Main producers exporting to consumer markets (from 2004 to 2014 in 1,000 tons sold)

Key copper export destinations



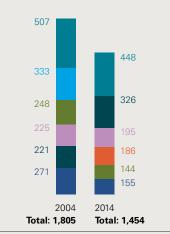
Copper is an increasingly fragmented production market; the top four exporters held 73% market share in USD terms in 2004, which has dropped to 61% in 2013.

Chile is the leading exporter of copper ore and concentrates (32% market share in USD terms in 2013), together with Peru (14%). Australia, Indonesia, and more recently Canada and the US combine to take another 25% of the market. The next seven exporting nations generate 19% market share.

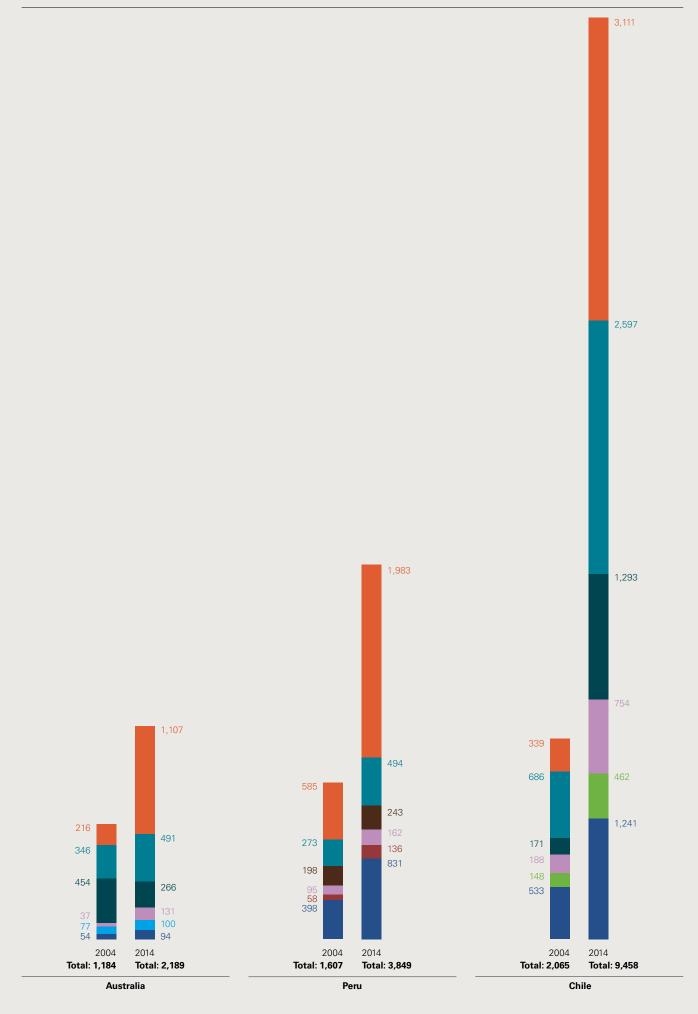
Source: Trade Map, International Trade Statistics, International Trade Center (ITC).








Canada US Indonesia



Soybean trade flows evolution in the past ten years

Top three producers exporting to consumer markets (from 2004 to 2014 in 1,000 tons sold)

Key soybean export destinations

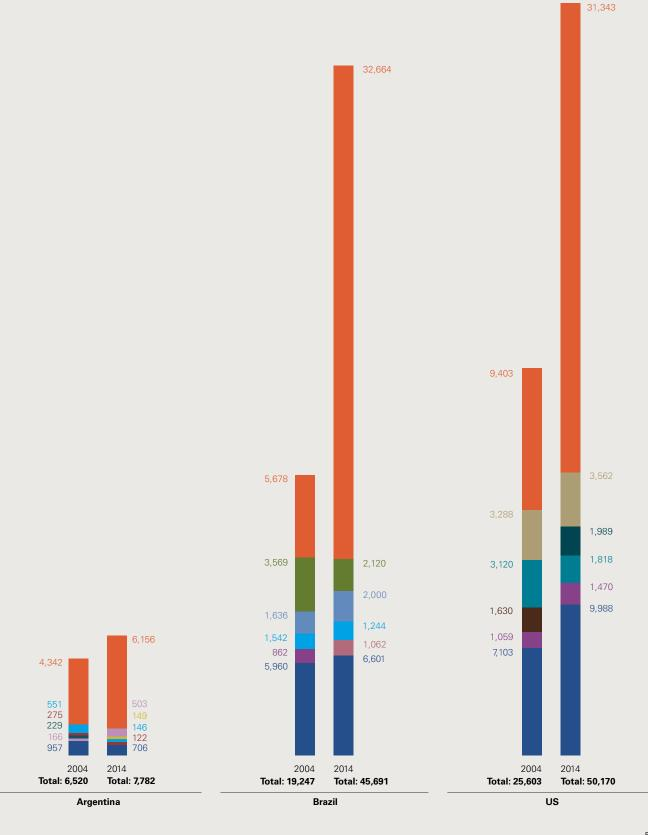


The top two soybean exporters, Brazil and the US, held 77% market share in 2013, in line with the 78% they held in 2004.

Soybean exports have increased by 3.7 times in value (1.8 x in volume) in that period, driven by demand from China.

In line with other commodities, China now imports over 60% of global soybean exports.

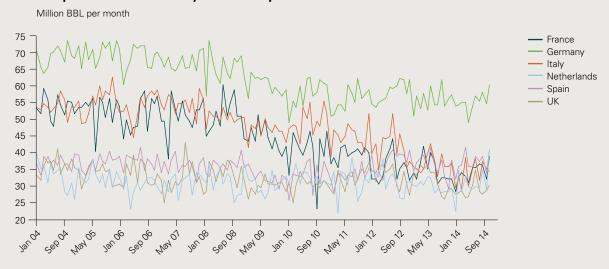
Source: Trade Map, International Trade Statistics, International Trade Center (ITC).



59

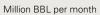
Crude oil imports evolution in the past ten years for Europe, China and the United States

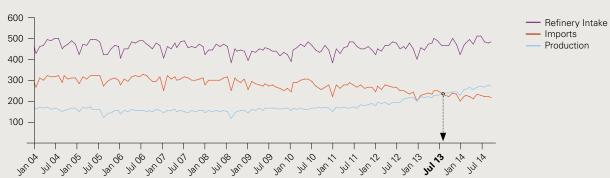
European countries monthly crude oil imports 2004-2014



Source: The JODI (Joint Oil Data Initiative) Oil World Database

US monthly crude oil imports, production, refinery intake 2004-2014





Significant shifts in oil trade flows in the last five years have contributed to current low-pricing environment.

Major market shifts as US shale oil production has reduced reliance on imports, especially from West Africa, but also Venezuela.

Saudi Arabia's increased production has added to a situation of oversupply, leading to dramatically lower prices per barrel.

Key decline in import volume for major European markets such as France and Italy.

Crude oil imports evolution in the past ten years for Europe, China and the United States

China monthly crude oil imports, production, refinery intake 2004-2014

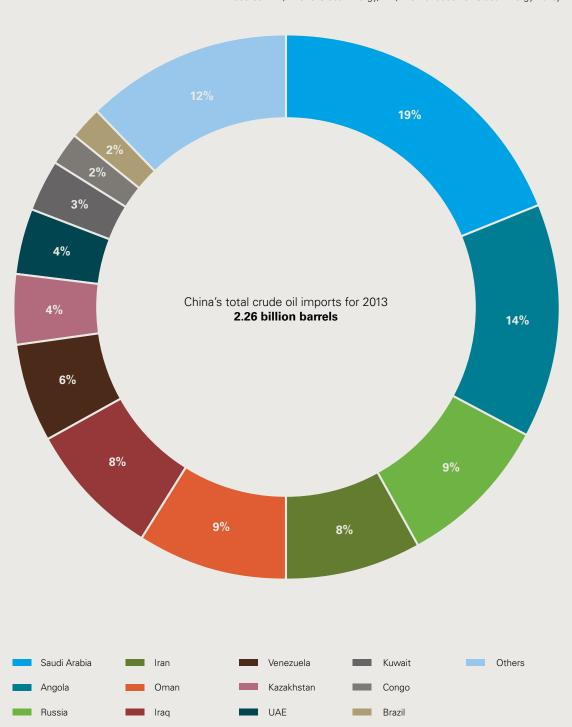


China has increased its share of global oil imports from 5% in 2004 to 13% in 2013, while the US has maintained its position as top importer with 16% in 2013, down from 26% in 2004.

China's oil import strategy has prioritized a balanced portfolio of supplying nations, which benefits the role of major oil traders.


China's crude oil imports by source 2013

Source: EIA, FACTS Global Energy, ITX, The Handbook of Global Energy Policy



Global publications and industry insights

Latest issues




Commodity trading companies Meeting the challenge of tax and regulatory change



Evolving Markets, Sustainable Results



No paper chase: Transforming risk management



Mining: From volume to value



Market Update: Oil & Gas



Mining Update: Issue 3

KPMG Global Mining and Global Energy Institutes

These institutes are international knowledge-sharing platforms that will provide you with valuable industry research, and insights on current issues and trends.

→ Global Mining Institute kpmg.com/mining For further information on

Commodities Trading,

please contact:

Richard Sharman

Head of Commodities Trading KPMG United Kingdom Phone +44 7990 585816 rj.sharman@kpmg.co.uk

Reijer Barendregt

Audit

KPMG Switzerland Phone +41 79 781 80 57 reijerbarendregt@kpmg.com

James Carter

Deal Advisory KPMG Switzerland Phone +41 79 504 25 86 jcarter@kpmg.com

Bryan DeBlanc

Deal Advisory KPMG Switzerland Phone +41 79 409 40 85 bryandeblanc@kpmg.com

Ralph Dicht

Regulatory & Risk Management KPMG Switzerland Phone +41 79 697 52 83 rdicht@kpmg.com

Luke Ellyard

Financial Services KPMG Lower Gulf Phone +97 1502402553 LEllyard@kpmg.com

Stefan Kuhn

Corporate Tax KPMG Switzerland Phone +41 79 438 88 08 stefankuhn@kpmg.com

James Maycock

Regulatory & Risk Management KPMG United Kingdom Phone +44 7795 335164 James.Maycock@KPMG.co.uk

Brian O'Neal

Risk Consulting KPMG United States Phone +1 832 725 0314 boneal@kpmg.com

Hak Bin Pek

Energy and Natural Resources KPMG Singapore Phone +65 64118138 pekhb@kpmg.com.sg

Paul Rieveley

Lead Partner, Audit KPMG Switzerland Phone +41 79 540 44 52 prieveley@kpmg.com

Esther Roeter

Business Development KPMG Switzerland Phone +41 79 632 36 53 estherroeter@kpmg.com

Markus Steinbrecher

IT Advisory KPMG Switzerland Phone +41 79 136 98 41 markussteinbrecher@kpmg.com

Publisher

KPMG AG Badenerstrasse 172 P.O. Box 1872 CH-8026 Zurich

Phone +41 58 249 31 31 Fax +41 58 249 44 06 kpmgpublications@kpmg.ch

Concept and editing

Mareva Freites Lecerf, Reijer Barendregt & James Carter, KPMG AG

Design

Salma Al-Khadra & Geertjan van Beusekom, van Beusekom design & brand solutions

Illustrations and graphics

Salma Al-Khadra

Pictures

[Cover] Getty Images [Editorial] Daniel Hager [Inside pages] Getty Images

Print

GfK, Hergiswil

Articles may only be republished by written permission of the publisher and quoting the source "KPMG's Clarity on Commodities Trading."

The information contained herein is of a general nature and is not intended to address the circumstances of any particular individual or entity. Although we endeavor to provide accurate and timely information, there can be no guarantee that such information is accurate as of the date it is received or that it will continue to be accurate in the future. No one should act on such information without appropriate professional advice after a thorough examination of the particular situation.

© 2015 KPMG Holding ĀG/SA, a Swiss corporation, is a member of the KPMG network of independent firms affiliated with KPMG International Cooperative ("KPMG International"), a Swiss legal entity. All rights reserved. Printed in Switzerland. The KPMG name and logo are registered trademarks.





